3i



# 3i Series Infrared Thermometer

# Noncontact Temperature Measurement





# Raytek 3i Series





vercome the limitations of contact thermometers in manufacturing plants with Raytek 3i series infrared thermometers. For the most accurate readings in hot environments, the 3i thermometer compensates for the energy reflected by the background around the target. Reflected background energy compensation allows for accurate measurement even when the area measured is reflecting energy from nearby objects with higher temperatures; for example, inside a furnace.

Varying spectral responses, laser sighting systems, and distance-to-measurement spot ratios ensure the Raytek 3i temperature measurements are precise.

### 1M and 2M

Raytek high temperature infrared thermometers, such as the 3i 1M & 2M models are ideal for foundry and processing operations, such as heat treating, tempering and forging.

Due to the high-resolution 180:1 optics of the Raytek 3i 1M unit, it can take the approximate temperature measurements of molten glass by measuring the surface temperature of the port arch and bridge wall. Measuring the surface temperature of regenerator stacks or furnace melts may also assess the possibility of brick damage.

Ideally suited for:

- Iron
- Steel
- Metal Refining
- Foundry and Processing Operations
- Ceramics
- Semiconductor
- Chemical Furnaces
- Petrochemical Furnaces

# G5 and P7

Accurately measure glass and plastics processing with specialized spectral responses using the Raytek 3iG5 or 3iP7 unit.

The 3iG5 model is a 5-micron instrument designed for glass manufacturing and recycling, and is useful for temperature measurements of float sheets and gobs. The 7.9-micron Raytek 3iP7 model is designed for applications in producing and converting film plastics.

Well suited for many processes within glass and plastic manufacturing.

OF.

- Tempering
- Annealing
- Forming
- Sealing
- Laminating
- Bending
- Lamination
- Flexo-Printing
- Film Orientation
- Extrusion and Coating

■ PET, flouroplastic, Teflon®, acrylic, nylon (polyanide) cellulose, acetate, polyimide, polyurethane, PVC, polycarbonate

## LT and LR

For maintenance and quality control applications, the Raytek 3i Low Temperature (LT) and Long Range (LR) models are available for various temperature range and optical requirements.

The strong 105:1 distance-tospot ratio of the 3i LRL2SC thermometer combined with a -30 to 1200°C temperature range and scope permits easy temperature measurements of elevated objects at great distances, such as electrical connectors in towers.

Useful in the following manufacturing situations:

- Utilities
- Electrical Connectors
- Plant Maintenance
- Paper Production
- Fire Safety

# **Laser Sighting Options**



Single Laser (L2)

Single laser models are designed for accuracy over distances and pinpoint the center of the target area with a bright laser spot.



Dual Laser (DL2)

The dual laser uses two laser spots to indicate the diameter of the target area measured.



#### Crossed Laser (CL2)

For precise measurement of smaller targets, minimum measurement spot is indicated at the point the two laser beams meet.



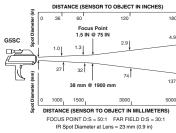
#### Scope Only (SC) or Scope with Laser (SCL2)

Measure temperature at a distance in bright daylight. At the focus point, 3i scopes are parallax-free and provide circular reticles for pinpoint accuracy. To enhance the sighting capabilities of the scope, combine the scope with a laser equipped model.

# **Optical Resolutions**


D:S (distance to spot using 90% encircled energy at focal point)

#### G5SC for Glass




P7DL for Thin Film Plastics


### Long Range



Long Range



### Low Temperature



Low Temperature

# LTCL2 dg 23 1500 1000

DISTANCE: (SENSOR TO OBJECT IN MILLIMETERS) FOCUS POINT D:S = 75:1 FAR FIELD D:S = 20:1

#### 1M for Metals and Molten Glass

IR Spot Diameter at Lens = 23 mm (0.9 in)

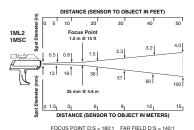
IR Beam Profile —
Laser Diameter at Lens = 40 mm (1.6 in)

IR Beam Profile —
Laser Profile —


0 1.5<sub>|</sub> 3<sub>|</sub> 5<sub>|</sub> 6<sub>|</sub> 9<sub>|</sub> 12<sub>|</sub>

DISTANCE (SENSOR TO OBJECT IN METERS)

FOCUS POINT D:S = 25:1 @ 15 m (50 ft) FAR FIELD D:S = 23:1




## 2M for Metals



FOCUS POINT D:S = 90:1 FAR FIELD D:S = 60:1 IR Spot Diameter at Lens = 23 mm (0.9 in)

## Low Temperature



FOCUS POINT D:S = 75:1 FAR FIELD D:S = 40:1

3i Models		Low Temp (LT)	Long Range (LR)	1 Micron (1M)	2 Micron (2M)	Glass (G5)	Plastic (P7)	
	Sighting Options	Single Laser (L2) Class II	-	LRL2	1ML2	2ML2	-	-
		Dual Laser (DL2) Class II	LTDL2	-	-	-	-	P7DL2
		Crossed Laser (CL2) Class II	LTCL2	-	-	-	-	-
		Scope (SC)	LTSC	LRSC	1MSC	2MSC	G5SC	-
		Scope with Laser (SCL2) Class II	-	LRSCL2	-	-	-	-

	Model	LT	LR	LRSCL2	1M	2M	G5	P7		
	Temperature Range	-30/1200°C			600/3000°C	200/1800°C	150/1800°C	10/800°C		
Specifications and Features	Accuracy	whichever	eading or ±1°C is greater at 2 1°F) ambient o temperature	23°C ±5°C perating	±0.5% of reading or ±1°C whichever is greater at 23°C ±5°C ambient operating temperature	±1% of reading or ±1°C whichever is greater at 23°C ±5°C ambient operating temperature				
ಹ	Repeatability	±0.5% of reading or ±1°C, whichever is greater								
(1)	Response Time (95%)	700 mSec			550 mSec		700 mSec			
	Spectral Response	8 to 14µm			1.0µm	1.6µm	5µm	7.9µm		
<u></u>	Adjustable Emissivity (from 0.1 to 1.0 by 0.01)	✓	1	1	1	1	1	✓		
$\mathbf{\mathcal{Q}}$	Ambient Operating Temperature	0 to 50°C								
$\subseteq$	Relative Humidity	10 to 90%, noncondensing @ up to 30℃								
क	Storage Temperature	-20 to 50°C without batteries								
S	Weight/Dimensions	Laser Models: 208 H x 257 L x 71 W mm / 794 g Scope Models: 244 H x 257 L x 71 W mm / 1000 g								
	Power	4 AA batteries or 6 to 9 V, 200 mA DC power supply								
0	Battery Life (Alkaline)	21–25 hours								
-	Laser	Models with laser are IEC Class2/FDA Class II (<1mW)								
്ന	Reflected Energy Compensation	✓	✓	✓	1	1	1	1		
- 75	Distance to Spot (D:S)	75:1	120:1	105:1	180:1	90:1	50:1	25:1		
_,≃	MAX, MIN, DIF, AVG Temperatures	✓ ✓ ✓ ✓		<b>✓</b>	1	1	<b>✓</b>	1		
<u>.</u>	Display Hold	7 Seconds								
C	Backlit LCD	✓	✓	✓	✓	<b>√</b>	✓			
<b>W</b> _	Temperature Display	°C or °F (selectable), multifunction 4-digit backlit LCD								
Ŏ	Display Resolution				1°C or 1°F					
(0	Locking Trigger	<b>√</b>	<b>√</b>	<b>√</b>	/	/	/	<b>√</b>		
U	Tripod Mounting	<b>√</b>	<b>√</b>	<b>√</b>	<b>/</b>	<b>√</b>	<b>√</b>	<b>√</b>		
	Audible/Visible Hi/Lo Alarms	✓	✓	1	/	/	1	✓		
	Analog Output	1mV/°C			1mV/°C	1mV/°C				
	Digital Output				interval adjustable from 1 to 9999 seconds					
	100 Point Data Logging	✓	✓	✓	✓	✓	1	✓		
	Options/ Accessories	Nylon carry case with shoulder strap • NIST Certification (Must be specified at ti Variable brightness filters (scope and G5 only) • 110V/60Hz or 220V/50Hz voltage Portable printer and cable • Computer, analog, and printer cables • DataTemp Hard shell case						ge adapters		



## **Worldwide Headquarters**

Raytek Corporation Santa Cruz, CA USA

Tel: 1 800 227 8074 (USA/Canada, only) 1 831 458 1110

solutions@raytek.com

## China Headquarters

Raytek China Company Beijing, China Tel: 86 10 6439 2255 info@raytek.com.cn

### **European Headquarters**

Raytek GmbH Berlin, Germany Tel: 49 30 4 78 00 80 raytek@raytek.de

France info@raytek.fr

United Kingdom ukinfo@raytek.com





